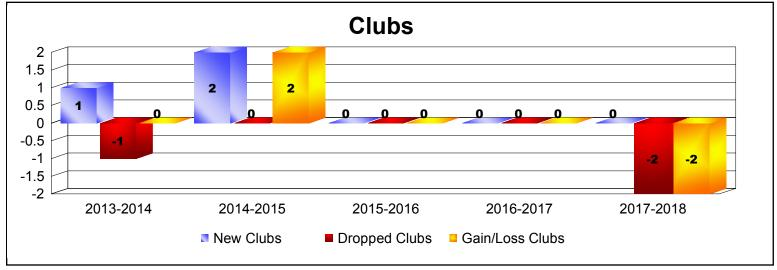
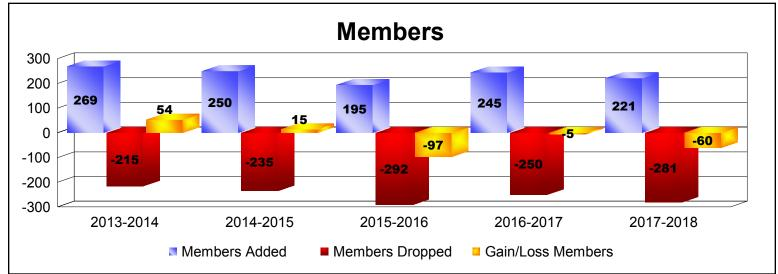
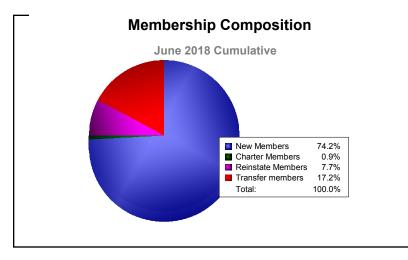
District 21 B

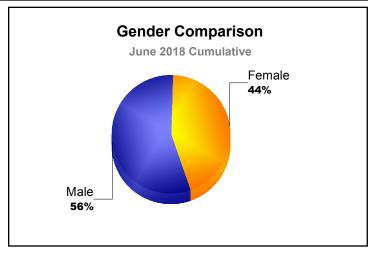
As of June 2018 Cumulative

Year	New Clubs	Dropped Clubs	Gain/ Loss Clubs	New Members	Charter Members	Reinstate Members	Transfer Members	Total Member Added	Total Members Dropped	Gain/ Loss Members
2013-2014	1	-1	0	194	36	7	32	269	-215	54
2014-2015	2	0	2	165	65	11	9	250	-235	15
2015-2016	0	0	0	158	5	14	18	195	-292	-97
2016-2017	0	0	0	178	2	34	31	245	-250	-5
2017-2018	0	-2	-2	164	2	17	38	221	-281	-60
Average	1	-1	0	172	22	17	26	236	-255	-19









MBR0065 Page 1 of 1 8/27/2018 9:21:17AM